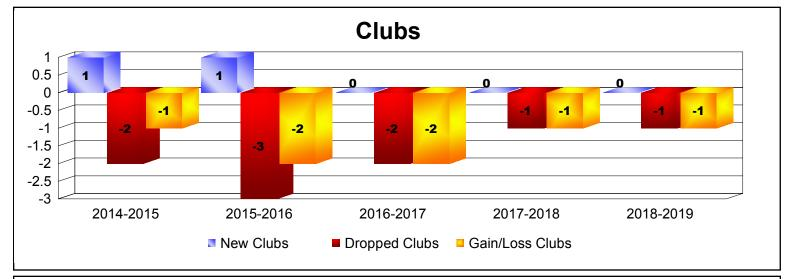
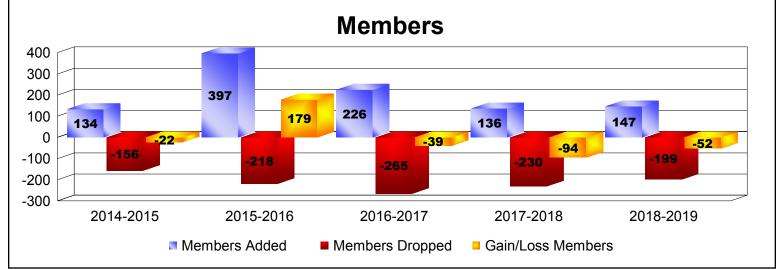
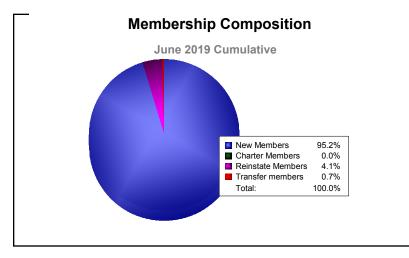
District 333 B

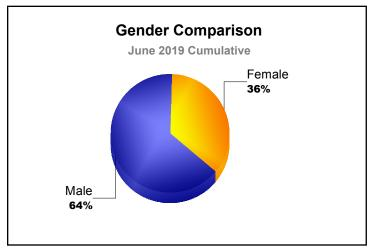
As of June 2019 Cumulative

Year	New Clubs	Dropped Clubs	Gain/ Loss Clubs	New Members	Charter Members	Reinstate Members	Transfer Members	Total Member Added	Total Members Dropped	Gain/ Loss Members
2014-2015	1	-2	-1	112	20	1	1	134	-156	-22
2015-2016	1	-3	-2	360	26	2	9	397	-218	179
2016-2017	0	-2	-2	198	0	12	16	226	-265	-39
2017-2018	0	-1	-1	128	0	8	0	136	-230	-94
2018-2019	0	-1	-1	140	0	6	1	147	-199	-52
Average	0	-2	-1	188	9	6	5	208	-214	-6









MBR0065 Page 1 of 1 10/3/2019 3:09:06PM